

# Attendance Area Review

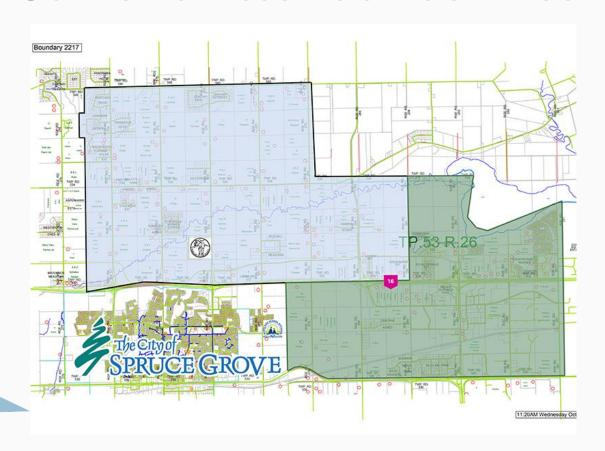
Parkland Village School recommendations



# **Timeline**

January 12, 2021	Board directs Admin to conduct Attendance Area & School Utilization Review
January 18, 2022	Consultant report to the Board
February 8, 2022	PSD Board decides which recommendations to pursue.
February 16, 2022	PLV School Council engagement
Spring 2022	PSD Admin's report to the Board

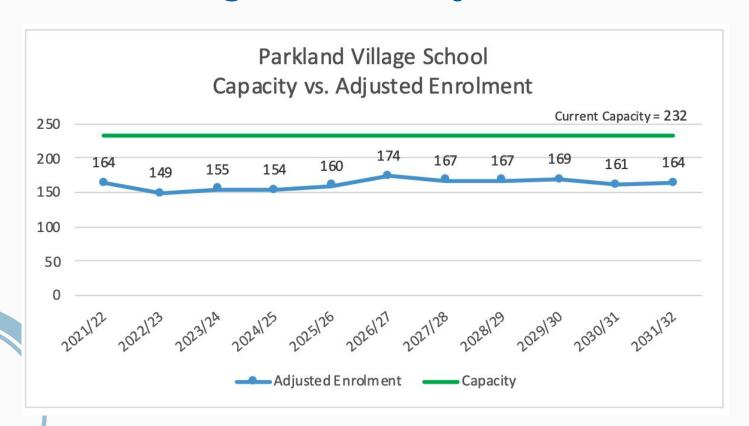
### **Current Attendance Area**



#### **Parkland Village School: Projected Enrolment**

Parkland Village School 2217									Capacity		232	2 90% Net Capacity 209				
		Septer	nber 30 Enr	olment		Projected Enrolment										
	Total Enrolment															
Grades	2017/18	2018/19	2019/20	2020/21	2021/22	2022/23	2023/24	2024/25	2025/26	2026/27	2027/28	2028/29	2029/30	2030/31	2031/32	
Pre Kindergarten	24	24	16													
Kindergarten	40	33	27	31	23	37	34	39	33	33	40	32	30	37	31	
Grade 1	36	40	38	27	28	23	38	34	40	33	33	41	32	30	38	
Grade 2	39	32	41	29	28	26	21	35	32	37	31	31	38	30	28	
Grade 3	32	39	31	38	27	27	25	20	33	31	35	30	30	36	29	
Grade 4	7	30	39	26	40	26	26	24	19	32	30	34	29	29	34	
Total	178	198	192	151	146	139	144	152	157	166	169	168	159	162	160	
Total Severe Pre K/K	17	21	19	8	3	4	2	3	3	4	2	1	3	7	5	
Total Severe 1-4	6	4	9	13	13	12	13	9	8	10	8	7	11	5	7	
Adjusted Total	175	199	208	170	164	149	155	154	160	174	167	167	169	161	164	

#### **Parkland Village School: Projected Enrolment**

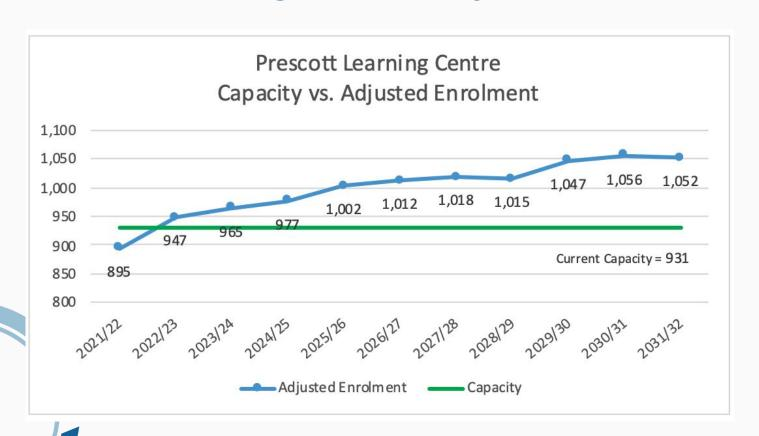


### **Prescott Learning Centre: Projected Enrolment**

Prescott Learn	ing Cent	re	1957					100% Net Capacity 931			90% Net Capacity 838					
	e.	Septer	nber 30 Enre	olment		Projected Enrolment										
							To	tal Enrolme	ent							
Grades	2017/18	2018/19	2019/20	2020/21	2021/22	2022/23	2023/24	2024/25	2025/26	2026/27	2027/28	2028/29	2029/30	2030/31	2031/32	
Pre Kindergarten	28	39	14			7.7.			217		1100					
Kindergarten	74	79	64	70	89	78	75	78	76	79	80	82	84	83	85	
Grade 1	82	75	82	63	73	91	80	76	80	77	81	82	84	86	85	
Grade 2	51	83	75	80	66	74	92	81	77	81	78	82	83	85	87	
Grade 3	89	53	82	79	93	70	78	98	86	82	86	83	87	88	90	
Grade 4	104	98	62	81	81	100	75	84	105	92	88	92	89	93	94	
Grade 5	68	111	121	92	113	105	130	97	109	136	119	114	119	115	120	
Grade 6	87	78	114	114	94	117	109	134	100	113	141	123	118	123	119	
Grade 7	63	96	81	105	107	94	117	109	134	100	113	141	123	118	123	
Grade 8	65	66	87	69	106	102	90	112	104	128	95	108	134	117	113	
Grade 9	70	64	68	73	61	99	95	84	105	97	120	89	101	125	109	
Total	781	842	850	826	883	930	941	953	976	985	1,001	996	1,022	1,033	1,025	
Total Severe Pre K/K	20	38	27	9	2	2	3	1	4	2	3	4	5	6	3	
Total Severe 1-9	18	29	32	31	27	27	29	31	30	32	27	28	31	29	33	
Adjusted Total	786	879	902	862	895	947	965	977	1,002	1,012	1,018	1,015	1,047	1,056	1,052	

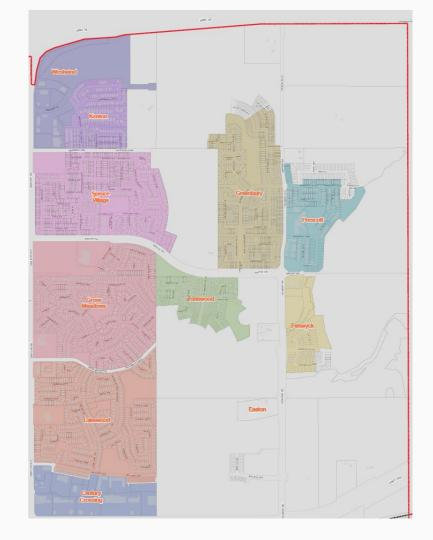


#### **Prescott Learning Centre:Projected Enrolment**



# East Spruce Grove

Future growth for Prescott Learning Centre



# Recommendation A: Impacting Parkland Village School



## **Recommendation A: Option 1-3**

Addressing projected space challenges at Prescott Learning Centre (PLC) and declining enrolment at Parkland Village School

(Pages 9-12 in the Attendance Area Review)

# Suggested Change: Option 1

Converting Parkland Village School to a K - 6
 School.

**Explore Further** 



### **Rationale:**

- Addresses projected space challenges at Prescott
   Learning Centre by decreasing the number of students
   designated to Prescott
- Utilizes available space at Parkland Village School
- Addresses declining enrolment at Parkland Village
- Prescott's enrolment will increase in the coming years
  with development in new growth areas north, northwest
  and immediately



# Recommendation A: Option 2



# **Suggested Change: Option 2**

 Redirect Parkland Village School students to Greystone Centennial Middle School.

Not being considered



# Rationale:

- This scenario would have significant ongoing transportation costs
- Redirecting students from PLV to Greystone increases
   Greystone's capacity to 97%



# Recommendation A: Option 3



# **Suggested Change: Option 3**

 Redirect Parkland Village School students to Woodhaven School instead of Prescott Learning Centre (PLC)

**Explore Further** 



## **Rationale:**

- Addresses projected space challenges at Prescott
   Learning Centre
- Increases enrolment and utilization rate at Woodhaven
   Middle School
- Provides necessary capacity at Prescott Learning Centre for new neighborhoods in the PLC attendance area



## **Next Steps:**

- Survey will be sent to all Parkland Village school families and staff
- Administration continues to collect information on this and all recommendations for the Board's consideration
- Survey/meet with potentially impacted students (age appropriate)



## Thank you

Contact us or submit additional questions at:

Parkland School Division Email: board@psd.ca

780-963-4010

